Riding in Reverse

- 4. Leaving your left hand on the clutch lever/parking brake lever, remove your right hand from the throttle and place it on the reverse assist lever (3). Turn the reverse assist lever clockwise.
- 5. While turning the reverse assist lever, depress the shift lever to reach the reverse gear (below neutral). Make sure that the reverse indicator (4) comes on.
- 6. Remove your right hand from the reverse assist lever.

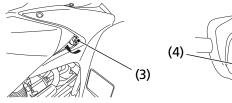
NOTICE

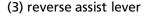
If the shift lever is moved while the vehicle is moving, the transmission may be damaged.

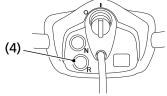
- 7. Release the rear brake pedal.
- 8. Slowly release the clutch lever/parking brake lever and open the throttle gradually to begin reverse operation.

RIGHT SIDE

CENTER OF HANDLEBAR







(4) reverse indicator

Ride slowly. Do not open the throttle suddenly or make abrupt turns.